

# SOT619-28

HVQFN48, thermal enhanced very thin quad flat package; no leads; 48 terminals; 0.5 mm pitch, 7 mm x 7 mm x 0.85 mm body

23 July 2020

**Package information** 

# 1 Package summary

Terminal position code Q (quad)

Package type descriptive code HVQFN48

Package style descriptive code HVQFN (thermal enhanced very thin quad

flatpack; no leads)

Package body material type P (plastic)

Mounting method type S (surface mount)

**Issue date** 03-07-2020

Manufacturer package code 98ASA01637D

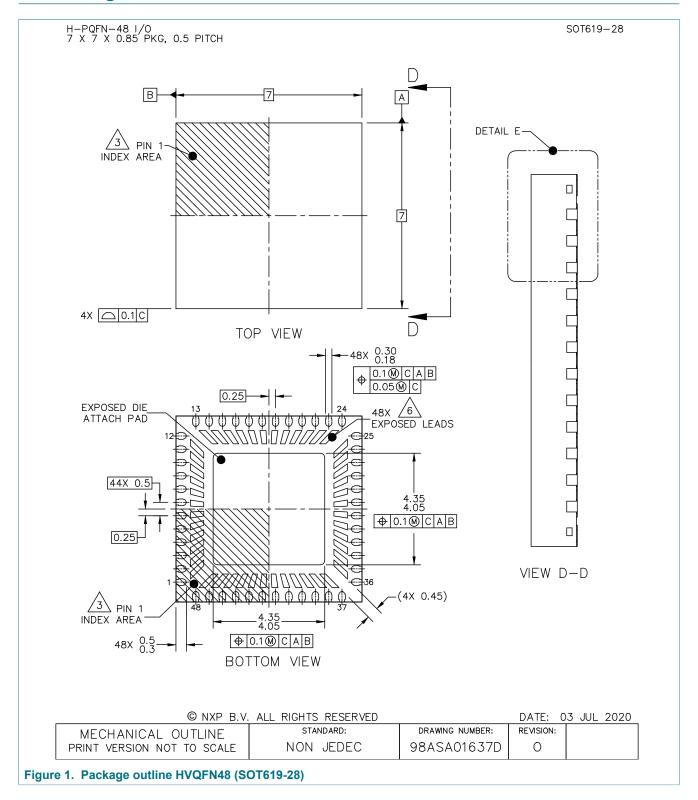
#### Table 1. Package summary

Parameter	Min	Nom	Max	Unit
package length	6.9	7	7.1	mm
package width	6.9	7	7.1	mm
seated height	0.8	0.85	1	mm
nominal pitch	-	0.5	-	mm
actual quantity of termination	-	48	-	

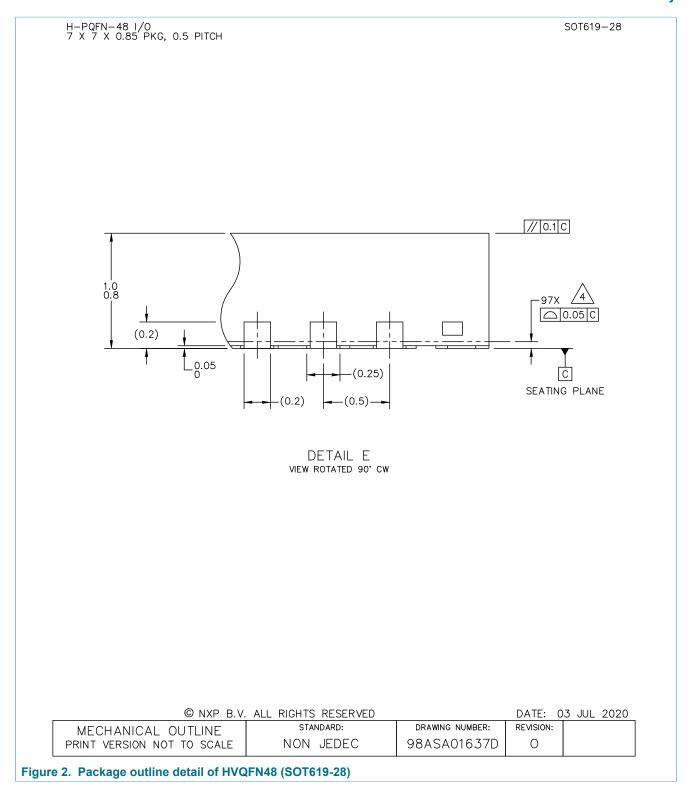


HVQFN48, thermal enhanced very thin quad flat package; no leads; 48 terminals; 0.5 mm pitch, 7 mm x 7 mm x 0.85 mm body

# 2 Package outline

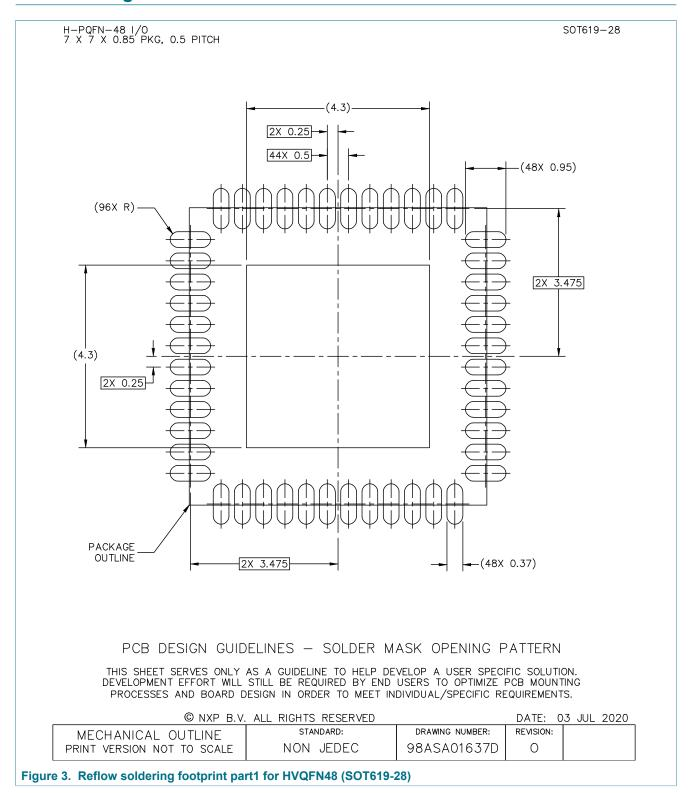


HVQFN48, thermal enhanced very thin quad flat package; no leads; 48 terminals; 0.5 mm pitch, 7 mm x 7 mm x 0.85 mm body

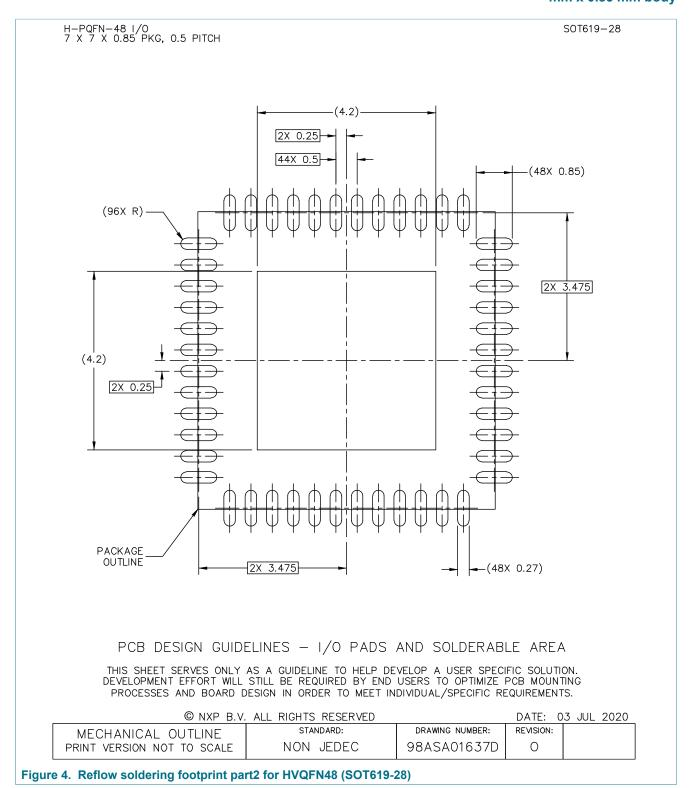


HVQFN48, thermal enhanced very thin quad flat package; no leads; 48 terminals; 0.5 mm pitch, 7 mm x 7 mm x 0.85 mm body

### 3 Soldering

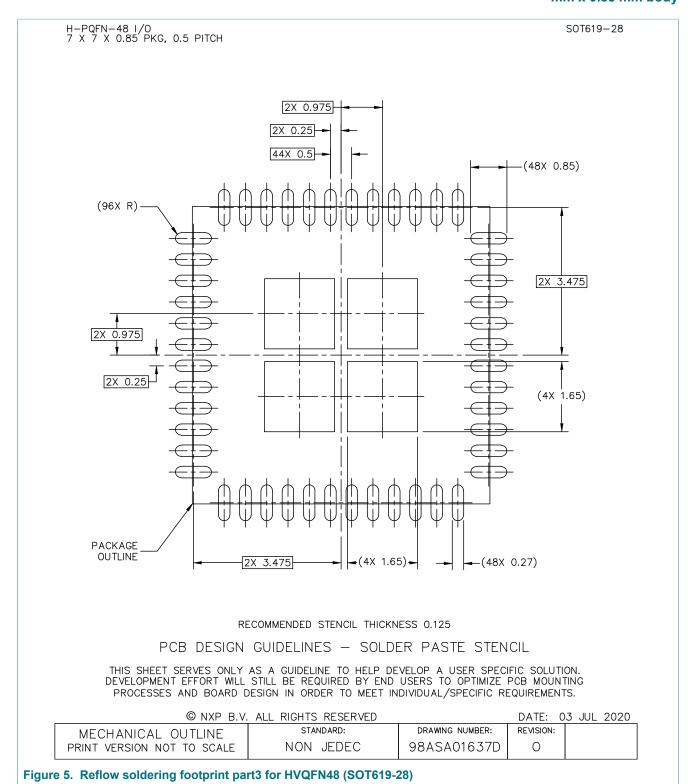


HVQFN48, thermal enhanced very thin quad flat package; no leads; 48 terminals; 0.5 mm pitch, 7 mm x 7 mm x 0.85 mm body



SOT619-28

HVQFN48, thermal enhanced very thin quad flat package; no leads; 48 terminals; 0.5 mm pitch, 7 mm x 7 mm x 0.85 mm body



SOT619-28

HVQFN48, thermal enhanced very thin quad flat package; no leads; 48 terminals; 0.5 mm pitch, 7 mm x 7 mm x 0.85 mm body

H-PQFN-48 I/O 7 X 7 X 0.85 PKG, 0.5 PITCH SOT619-28 NOTES: 1. ALL DIMENSIONS ARE IN MILLIMETERS. 2. DIMENSIONING AND TOLERANCING PER ASME Y14.5M-1994. 3. PIN 1 FEATURE SHAPE, SIZE AND LOCATION MAY VARY. 4. COPLANARITY APPLIES TO LEADS AND DIE ATTACH FLAG. 5. MIN. METAL GAP FOR LEAD TO EXPOSED PAD SHALL BE 0.2 MM. 6 EXPOSED INNER LEADS ARE NOT TO BE SOLDERED TO THE PCB. THIS AREA MUST BE COVERED BY SOLDERMASK IN ORDER TO ROUTE IN THIS AREA.

© NXP B.V.	ALL RIGHTS RESERVED		DATE: 0	3 JUL 2020
MECHANICAL OUTLINE	STANDARD:	DRAWING NUMBER:	REVISION:	
PRINT VERSION NOT TO SCALE	NON JEDEC	98ASA01637D	0	

Figure 6. Package outline note HVQFN48 (SOT619-28)

HVQFN48, thermal enhanced very thin quad flat package; no leads; 48 terminals; 0.5 mm pitch, 7 mm x 7 mm x 0.85 mm body

## 4 Legal information

#### **Disclaimers**

Limited warranty and liability — Information in this document is believed to be accurate and reliable. However, NXP Semiconductors does not give any representations or warranties, expressed or implied, as to the accuracy or completeness of such information and shall have no liability for the consequences of use of such information. NXP Semiconductors takes no responsibility for the content in this document if provided by an information source outside of NXP Semiconductors.

In no event shall NXP Semiconductors be liable for any indirect, incidental, punitive, special or consequential damages (including -without limitation - lost profits, lost savings, business interruption, costs related to the removal or replacement of any products or rework charges) whether or not such damages are based on tort (including negligence), warranty, breach of contract or any other legal theory.

Notwithstanding any damages that customer might incur for any reason whatsoever, NXP Semiconductors' aggregate and cumulative liability towards customer for the products described herein shall be limited in accordance with the Terms and conditions of commercial sale of NXP Semiconductors.

Right to make changes — NXP Semiconductors reserves the right to make changes to information published in this document, including without limitation specifications and product descriptions, at any time and without notice. This document supersedes and replaces all information supplied prior to the publication hereof.

HVQFN48, thermal enhanced very thin quad flat package; no leads; 48 terminals; 0.5 mm pitch, 7 mm x 7 mm x 0.85 mm body

## **Contents**

1	Package summary	1
2	Package outline	2
3	Soldering	4
4	Legal information	

Date of release: 23 July 2020